

Product Information TFP-47, -57, -67, -167

FOOD

Temperature Sensor Tri-Clamp

Application/Specified usage

· Temperature Measurement in vessels and pipes

Application examples

- · Monitoring of CIP-/SIP-process
- · Temperature monitoring in milk vessels

Hygienic design/Process connection

- · Tri-Clamp sealing system without adapter
- · Product contacting materials compliant to FDA
- · Sensor completely made of stainless steel
- · Conforming to 3-A Sanitary Standard 74-06

Features/Advantages

- · Direct Connection without adapter
- · Integrated transmitter optional
- · Different electrical connections available

Options/Accessories

- · 2 x Pt100 (not retrofittable)
- · 2 x Pt100 with two transmitters (not retrofittable)
- · Pt100 chip with other classes of accuracy (1/3B, 1/10B)
- · Programmable transmitters with output 4...20 mA, 2-wire
- · Programming adapter MPU-P 9701
- · Integrated transmitters for Profibus PA and HART-protocol
- · Integrated transmitter MPU-LCD with display in connecting head
- · Fast response sensor tip 3 mm and 4 mm
- · Pre-assembled connecting cable in other lengths and other material

Authorizations







Temperature Transmitter MPU-LCD with Display

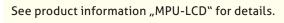
Application/Specified usage

- · 4...20 mA transmitter with LCD for Pt100 temperature sensor
- · For installation in temperature sensor
- · Sensor monitoring

Features

- · 4-digit display with green backlight
- · Temperature measurement in °C and °F
- · Easy range select by one button
- · Lower costs for wiring because of 2-wire technology

Note





(display in the connection head)

Option MPU-LCD



2

Temperature sensor				
Process connection		Tri-Clamp		
Materials	connecting head thermowell and Tri-Clamp	stainless steel 1.4305 stainless steel 1.4404		
Surface quality		R _a ≤ 0.8 μm		
Insertion length EL		20500 mm in steps of 5 mm		
Operating pressure		10 bar maximum		
Temperature ranges	ambient process CIP-/ SIP-cleaning	-50+80°C -50+250°C 150°C max. for 120 minutes (with transmitter)		
Sensing resistor	acc. to DIN EN 60751	Pt100		
Electrical connection	cable gland cable connection	M16 x 1.5 M12-plug 1.4305, 4-pins		
Protection class	cable gland cable connection	IP 67 IP 69 K		

Transmitter MPU-4, MPU-10, MPU-H, MPU-M				
Temperature ranges	ambient storage	-40+85 °C -55+90 °C		
Measuring ranges	MPU-4, MPU-H, MPU-M	standard: -1040 °C, 050 / 100 / 150 / 200 °C special ranges free programable standard: -200850 °C configuration occurs with Profibus		
Accuracy	input	< ±0.25 °C		
Temperature drift	zero, span	< 0.01 % / K		
Supply	MPU-M, MPU-4 MPU-10 accuracy	835 V DC 932 V DC 0.01 % / V (reference: 12 V DC)		
Output	signal accuracy burden	analog 420 mA (not for MPU-10) < ± 0.1 % of measurement range < $600~\Omega$ (at U _B = 24 V)		
Humidity	without condensation	098 %		

Accuracy classes of temperature sensors Tolerances for Pt100 acc. to DIN EN 60751				
Pt100	A	1/3 B	1/10 B	
0°C/100Ω	±0.15 K / ±0.06 Ω	±0.10 K / ±0.04 Ω	±0.03 K / ±0.01 Ω	
100 °C / 138.5 Ω	±0.35 K / ±0.13 Ω	±0.27 K / ±0.10 Ω	±0.08 K / ±0.03 Ω	

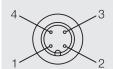
Electrical Connection FOOD

Electrical connection without transmitter

With 1 x M12 plug

3

Configuration 1st M12 plug

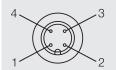




Electrical connection with transmitter

With M12 plug

Configuration M12 plug

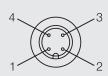


1: + supply 2: - supply 4...20 mA 3: not connected

4: not connected

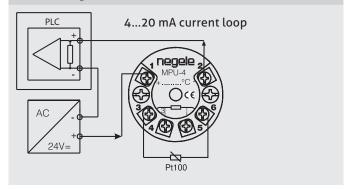
With 2 x M12 plug

Configuration 2nd M12 plug



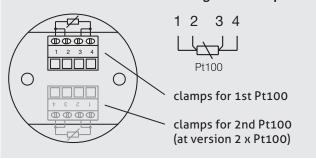


With cable gland



With cable gland

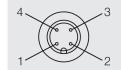
Configuration strip terminal



Electrical connection with two transmitter (TFP-67)

With 1 x M12-plug (sensor 1 + sensor 2)

Configuration M12-plug



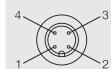
1: + supply (sensor 1)

2: - supply 4...20 mA (sensor 1) 3: - supply 4...20 mA (sensor 2)

4: + supply (sensor 2)

With 2 x M12-plug (sensor 1)

Configuration M12-plug



1: + supply (sensor 1)

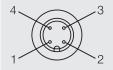
2: - supply 4...20 mA (sensor 1)

3: not connected

4: not connected

With 2 x M12-plug (sensor 2)

Configuration M12-plug

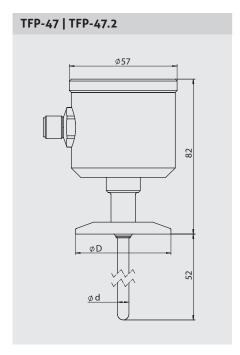


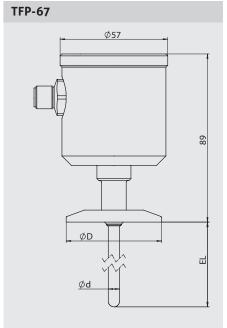
1: + supply (sensor 2)

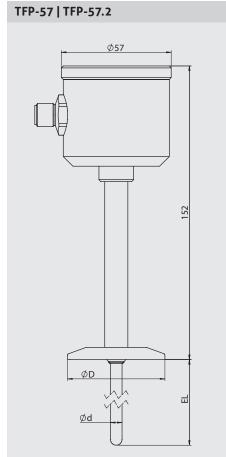
2: - supply 4...20 mA (sensor 2)

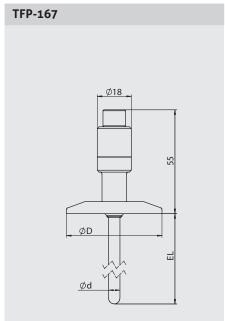
3: not connected

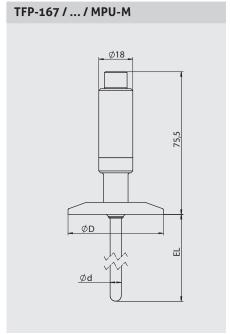
4: not connected







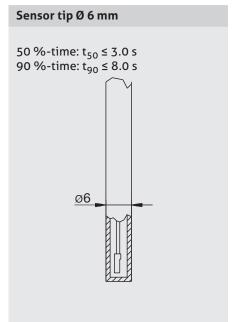


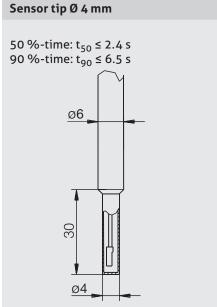


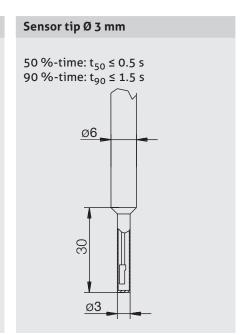
Dimension table Tri-Clamp				
Туре	Order code	Clamp size D [mm]	Suitable for pipe diameter	Pipe style
C25	TFP/C25	25.0	DN 68 ISO 610 1/4", 3/8", 1/2", 3/4"	DIN 11866 series A DIN 11866 series B / ISO 1127 DIN 11866 series C
C34	TFP/C34	34.0	DN 1020	DIN 11866 series A
C50	TFP/C50	50.5	DN 2540 ISO 1525 1" + 1½"	DIN 11866 series A DIN 11866 series B / ISO 1127 DIN 11866 series C
C64	TFP/C64	64.0	DN 50 2"	DIN 11866 series A DIN 11866 series C
C77	TFP/C77	77.5	2½"	DIN 11866 series C
C91	TFP/C91	91.0	DN 65 3"	DIN 11866 series A DIN 11866 series C

Sensor tip diameter and response time

All temperature sensors are available with smaller sensor tips, to ensure a shorter response time. The below-mentioned times were measured by emersing a temperature sensor from room temperature into boiling water.







Accessories Spare parts					
Diameter pipe		Clamp size D [mm] (see page 4)			
DIN 11866 series A	DIN 11866 series C		Clamp ring Tri-Clamp	Sealing ring Tri-Clamp	
DN10		34.0	SRC-10	DRC-10	
DN15		34.0	SRC-10	DRC-15	
DN20		34.0	SRC-10	DRC-20	
DN25		50.5	SRC-25	DRC-25	
DN32		50.5	SRC-25	DRC-32	
DN40		50.5	SRC-25	DRC-40	
DN50		64.0	SRC-50	DRC-50	
DN65		9.0	SRC-65	DRC-65	
	1/2"	25.0	SRC-5	DRC-1/2"	
	3/4"	25.0	SRC-5	DRC-3/4"	
	1"	50.5	SRC-25	DRC-1"	
	2"	64.0	SRC-50	DRC-50	
	2½"	77.5	SRC-2½"	DRC-2½"	
	3"	91.0	SRC-65	DRC-65	

Conditions for a measuring point according to 3-A Sanitary Standard 74-06



- The sensors TFP-47, -57, -67, -167 conforming to the 3-A Sanitary Standard.
- · The sensors are designed for CIP-/ SIP-cleaning. Maximum 150 °C / 120 min.
- · Only with 3-A conforming Tri-Clamp connection.
- · Mounting position, self draining and the position of the leackage hole must be in accordance to current 3-A Sanitary Standard.

Transport/Storage



- · No outdoor storage
- · Dry and dust free
- Not exposed to corrosive media
- · Protected against solar radiation
- · Avoiding mechanical shock and vibration
- · Storage temperature -55...+90 °C
- · Relative humidity maximum 98 %

Cleaning/Maintenance



 In case of using pressure washers, dont't point nozzle directly to electrical connections!

Reshipment



- Sensors shall be clean and free of media or heatconductive paste and must not be contaminated with dangerous media!
- Use suitable transport packaging only to avoid damage of the equipment!

Conventional usage



- · Not suitable for applications in explosive areas.
- Not suitable for applications in security-relevant equipments (SIL).

Standards and guidelines



You have to comply with applicable regulations and directives.

Advice to EMC



- The device agrees to following standards: EMC directive 2004/108/EC.
- You have to guarantee the EMC directives for the entire equipment.

Disposal



- This instrument is not subject to the WEEE directive 2002/96/EC and the respective national laws.
- Pass the instrument directly on to a specialised recycling company and do not use the municipal collecting points.

Accessories

PVC-cable with M12-connection made of 1.4305, IP 69 K, unshielded

 M12-PVC / 4-5 m
 PVC-cable 4-pin, length 5 m

 M12-PVC / 4-10 m
 PVC-cable 4-pin, length 10 m

 M12-PVC / 4-25 m
 PVC-cable 4-pin, length 25 m

PVC-cable with M12-connection, brass nickel-plated, IP 67, shielded

M12-PVC / 4G-5 m PVC-cable 4-pin, length 5 m

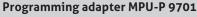
M12-PVC / 4G-10 m PVC-cable 4-pin, length 10 m

M12-PVC / 4G-25 m PVC-cable 4-pin, length 25 m

Programming adapter MPU-P 9701

Programming adapter for MPU-4, MPU-H and MPU-M

PVC-cable with M12-connection





Order Code FOOD

7

Order code for version with 1 x Pt100 TFP-47 (connecting head Ø 55 mm) TFP-57 (connecting head Ø 55 mm, with spacer) TFP-167 (connecting head Ø 18 mm, electrical connection via M12-plug) Sensor length EL in mm 020...500 (in steps of 5 mm) ХХХ (special length) Diameter thermowell in mm 6 8 Diameter sensor tip in mm Х (no reduction) (only for thermowell 6 mm) 3 (only for thermowell 6 mm and 8 mm) (only for thermowell 8 mm) Accuracy class Pt100 1/3B 1/10B Electrical connection (not selectable for TFP-167) PG (cable gland M16x1.5) M12 (M12-plug 1.4305, standard with MPU-LCD) **Transmitter** X (without) only for TFP-47, -57 MPU-4 (programmable) MPU-10 (Profibus PA) MPU-H (HART-protocol) MPU-LCD (with display) only for TFP-167 MPU-M (programmable) Measuring range MPU (only for types with transmitter; not for MPU-LCD) (measurement range -10...40 °C) -10...40 0...50 (measurement range 0...+50 °C) 0...100 (measurement range 0...+100 °C) 0...150 (measurement range 0...+150 °C) 0...200 (measurement range 0...+200 °C) (special range) хх...уу Tri-Clamp size **C25** (Pipe diameter: see "Dimension **C34** Table Tri-Clamp" on page 4) **C50 C64 C77 C91** TFP-47/ 100/ Χ/ **A/** PG/ MPU-4/ 0...100/ **C25**

Order code for version with 2 x Pt100 TFP-47.2 (connecting head Ø 55 mm, 2 x Pt100, no transmitter possible) TFP-57.2 (connecting head Ø 55 mm, 2 x Pt100, with spacer, no transmitter possible!) TFP-67 (high connecting head Ø 55 mm, 2 x Pt100, prepared for 2 x transmitter) Sensor length EL in mm 020...500 (in steps of 5 mm) ж (special length) Diameter thermowell in mm R Diameter sensor tip in mm (no reduction) (only for thermowell 6 mm) (only for thermowell 6 mm and 8 mm) (only for thermowell 8 mm) **Accuracy class Pt100** 1/3B 1/10B Electrical connection (only for TFP-47.2 and 57.2) PG (cable gland M16x1.5) 2xPG (2 x cable gland M16x1.5) 2xM12 (2 x M12-plug 1.4305) Electrical connection (only for TFP-67) M12 (M12-plug 1.4305) 2xM12 (2 x M12-plug 1.4305) **1st Transmitter** MPU-4 (programmable) Measuring range 1st transmitter -10...40 (measurement range -10...40 °C) 0...50 (measurement range 0...+50 °C) 0...100 (measurement range 0...+100 °C) (measurement range 0...+150 °C) 0...150 0...200 (measurement range 0...+200 °C) хх...уу (special range) 2nd Transmitter MPU-4 (programmable) Measuring range 2nd transmitter -10...40 (range -10...40 °C) (range 0...+50 °C) 0...50 0...100 (range 0...+100 °C) 0...150 (range 0...+150 °C) (range 0...+200 °C) 0...200 (special range) хх...уу Tri-Clamp size **C25** (Pipe diameter: **C34** see "Dimension **C50** table Tri-Clamp" on **C64** page 4) **C77 C91** Α/ MPU-4/ 0...100 MPU-4/ 0...100/ TFP-67/ 100/ Х/ M12/ 6/ **C25**